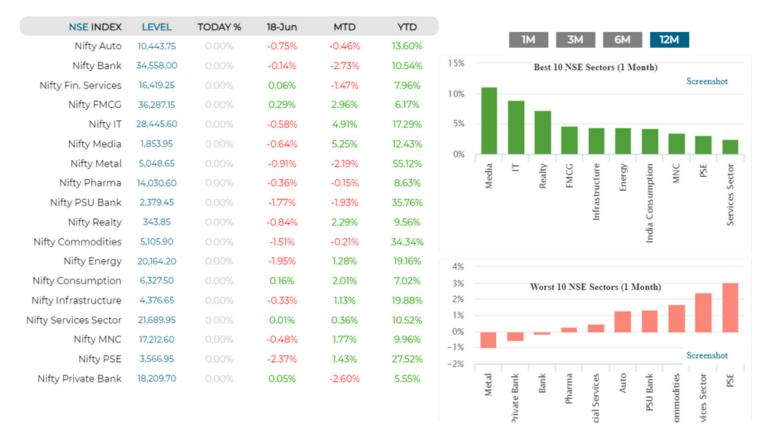
20-06-2021

# WEEKLY NEWSLETTER FINANCIAL FREEDOM FRATERNITY



#yourstruly Market Report www.volatilitygame.com



## NEWS

Sharp fall in gold price is due to the US Fed's announcement to hike interest rates twice in 2023 and the US Dollar (USD) gaining strength against major global currencies, say experts

Aadhaar PAN link before deadline of 30th June 2021 is must because one's KYC will become incomplete in case of failing to meet the deadline. (HT)

### **RVCC Parameaters to determine market**S

Based on these historical valuations, we have divided market valuation into five zones:

Ratio = Total Market Cap / GDP	Valuation			
Ratio ≤ 54%	Significantly Undervalued			
54% < Ratio ≤ 70%	Modestly Undervalued			
70% < Ratio ≤ 85%	Fair Valued			
85% < Ratio ≤ 101%	Modestly Overvalued			
Ratio > 101%	Significantly Overvalued			
Where are we today (2021-06-19)?	Ratio = 103.29%, Significantly Overvalued			

Based on these modified historical valuations, we have divided market valuation into five zones:

Ratio = Total Market Cap / (GDP + Total Assets of Central Bank)	Valuation		
Ratio ≤ 49%	Significantly Undervalued		
49% < Ratio ≤ 63%	Modestly Undervalued		
63% < Ratio ≤ 77%	Fair Valued		
77% < Ratio ≤ 90%	Modestly Overvalued		
Ratio > 90%	Significantly Overvalued		
Where are we today (2021-06-19)?	Ratio = 89.86%, Modestly Overvalued		



FII & PRO COMBINED OPEN INTEREST IN OPTION SEGMENT = -145318

## Power of SIP

	Mutual Fur	nd SIP Ret	urns		
Size	Number of Funds	Yrs	Invested Amt	Maturity	Return %
Large Cap	<b>Category Average 29 funds</b>	5yrs	6,00,000	8,17,089	12.68
	NIFTY 100 TRI		6,00,000	8,55,759	14.64
Large Cap	Category Average 26	10yrs	12,00,000	23,05,071	12.66
	NIFTY 100 TRI		12,00,000	24,14,578	13.6
Large Cap	Category Average 15	15yrs	18,00,000	44,82,523	11.31
	NIFTY 100 TRI		18,00,000	49,12,166	12.48
Large Cap	Category Average 6	20yrs	24,00,000	1,26,74,923	14.22
	NIFTY 100 TRI		22,20,000	96,45,972	14.31
Mid Cap	Category Average 12	15yrs	18,00,000	61,12,003	14.97
	NIFTY 50 TRI		18,00,000	47,40,329	12.06
Small Cap	Category Average- 5	15yrs	18,00,000	60,62,377	14.79
	NIFTY SMALLCAP 250 TRI		18,00,000	50,85,718	12.89

Scheme Name	Term	<b>Invested Amount</b>	<b>Current Value</b>	Return (%)
Best Fund	5 yrs	600000	901225.32	16.81
Worst Fund	5 yrs	600000	750572.28	9.19
Average Fund	5yrs	600000	817088.55	12.68
Best Fund	10yrs	1200000	2708802.54	15.77
Worst Fund	10yrs	1200000	1908702.58	9.12
Average Fund	10yrs	1200000	2305070.73	12.66
Best Fund	15yrs	1800000	5198215	13.14
Worst Fund	15yrs	1800000	3419601.94	8.15
Average Fund	15yrs	1800000	4482522.99	11.31
Best Fund	20yrs	2400000	18732987.29	17.88
Worst Fund	20yrs	2400000	7695874.99	10.58
Average Fund	20yrs	2400000	12674922.85	14.22

SIP is best way to average and create long term wealth . Next week we will share how making SIP flexible or with top up can be further better

## **Upcoming Events**





Master Class2 Dr. Arun Kr Upadhyay Acupressure as home real Friday 25th June 2021 -

Master Class4 Kanak Kr Jain Meditation on twin heart and energy consciousness Tuesday 29th June 2021 - 4pm



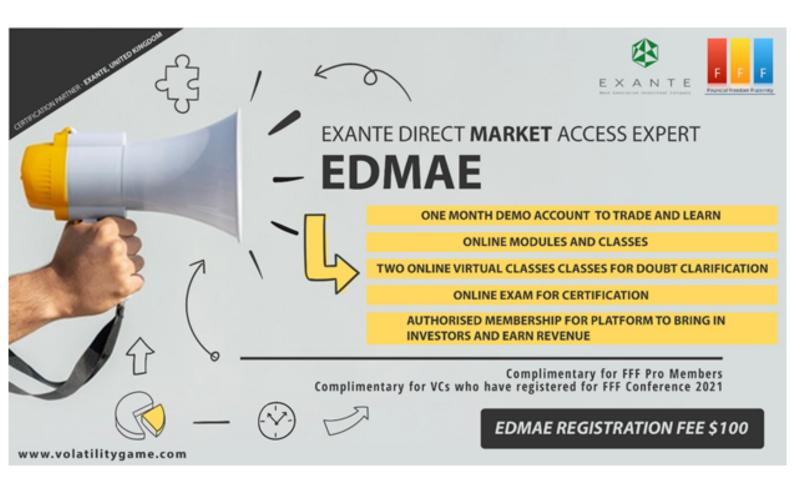
Master Class3 Pratik Raj Nahata General Nutrition & Diet nday 27th June 2021 - 5pm Master Class5 Arpita Chatterjee Singing for rejuvenation & ances by MFDs across India

Master Class1 Pratik Raj Nahata

Desk yoga/meditation/pranayama Tuesday 22nd June 2021 - 4pm

Beyond Classroom Season 5 Wellness

> Zoom Meeting ID - 918 4692 8020 , Passcode fff Followed by 90 days integrated/holistic fitness training withseparate Paid Registration



# FFF PRO MEMBERSHIP WITH KANAK JAIN

## LEARN HOW TO BUILD PUBLIC TRUST

VOLATERY COACH

www.volatilitygame.com

**SSL** 

**JOIN US!** 

CADEMY

# FFF PRO MEMBERSHIP

 Empowers MFDs to Review clients portfolio based on fundamentals and trends
 Grow business backed by knowledge and data.

#### **MEMBERSHIP INCLUDES ANALYSIS TOOLS**

#### 1) MUTUAL FUND SCHEMES ANALYSIS BASED ON RATIOS AND OTHER RELEVANT DATAS

2) EQUITY ANALYSIS BASED ON FUNDAMENTALS AND UPDATED DATA.

#### 3) CREATING AN INSTANT ONE PAGE FINANCIAL PLAN.

- 4) 8 VOLATILITY CALCULATORS TO DO VIRTUAL INVESTOR ENGAGEMENTS
- -MUTUAL FUND SIP -STP RETURN -SWP RETURN -PPF VS ELSS -ASSET ALLOCATION -RETIREMENT PLANNING -HUMAN LIFE VALUE -COMPOSITE FINANCIAL PLANNER

#### 5) ACCESS TO A THREE DAY 2ND FFF VIRTUAL CONFERENCE IN SEPT 2021 IN ASSOCIATION WITH THE ECONOMIC TIMES.

#### 6) 10 MASTER CLASSES ON TOPICS RELEVANT FOR MFDS

7) BE A TRIBE MEMBER OF A VERY SPECIAL FFF PRO MEMBERSHIP

### Upcoming mega conference



THE ECONOMIC TIMES

The King (The Leader) The Minister (The Manager) The Country (Your Market) The Fortified City (Office / Fintech) The Treasury (Finance/ Accounts) The Army (Your Team) The Ally (Friend/ Consultant)

3

3 3

3

3

3

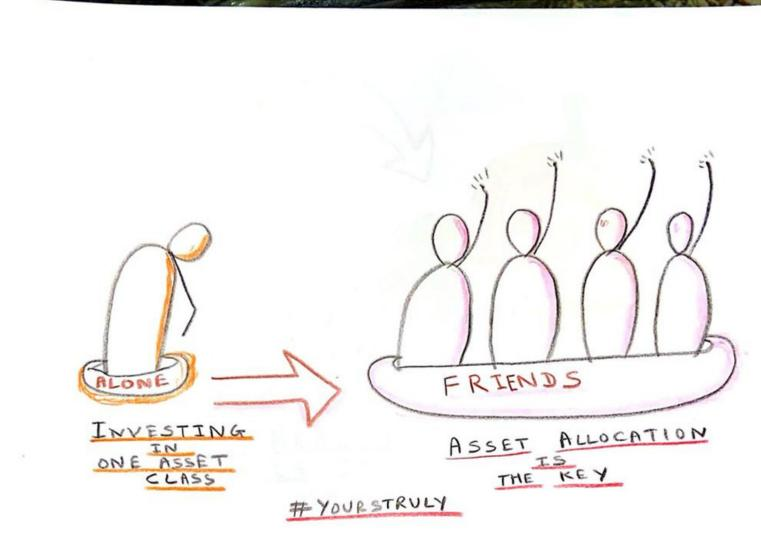
0000

Leaders Conclave & ET Awards September



Join the FFF Pro Membership or Volatility Coach Tribe today

### This Weeks #Yourstruly Message







## A Joint Certification On Wealth Management Through Gamification with -

## REBALANCE STRATEGY

#### MANAGEMENT DEVELOPMENT PROGRAMME



### 9 Modules On 9 Days (18 Hrs)

- Volatility Game
- Debt Volatility Game
- Technical Analysis Game
- Fundamental Analysis Game
  Financial Planning
- Derivatives & Options

- Mutual Fund Analysis Game
- Vision Games
- Influencers Game



Over 1400 Certificants in Financial Year 2021 and still counting



Over 100 RVCC Authorised Trainer across India